





ALTO FULL HEIGHT - SCREEN HUNG

ALTO SCREEN HUNG WORKSTATIONS

ALTO SIDE TO SIDE




Use the Alto in more ways.

Contents:

Full Height - screen hung	. page 2 - 3
Exploded Diagrams	. page 4 - 5
Full Height - with legs or feet	page 6
Full Height - on height adjustable	page 7
495mm H Desk Mounted Screens	page 8 - 9
900mm H Screens	page 10 - 12





The Alto features:

- Improved screen extrusion for better bracket fixings
- An improved bolt through fixing method for extra stability
- Improved fixing components for additional uses and extra support

Now with 4 different heights available, the 30mm slimline screen with square profile, powder coat frame, a full fabric pinnable surface and adjustable levelling feet can be used in more ways than ever.





Create runs of back to back pods, mix and match heights, colours and sizes. Use joining poles where screens meet at 90 or 180 degrees.

Components:

Top Options	Natural Oak or Natural White with scalloped edge DST1275 - 1200mm W x 750mm D DST1575 - 1500mm W x 750mm D DST1875 - 1800mm W x 750mm D
Screen Options	Black frame with Grey Fabric or White frame with Grey fabric SHS712 - 750mm W x 1200mm H x 30mm T SHS1212 - 1200mm W x 1200mm H x 30mm T SHS1512 - 1500mm W x 1200mm H x 30mm T SHS1812 - 1800mm W x 1200mm H x 30mm T SHS715 - 750mm W x 1500mm H x 30mm T SHS1215 - 1200mm W x 1500mm H x 30mm T SHS1515 - 1500mm W x 1500mm H x 30mm T SHS1815 - 1800mm W x 1500mm H x 30mm T
Joining Pole	White or Black SHSJP1200 - Joining Pole for 1200mm Height SHSJP1500 - Joining Pole for 1500mm Height

ALTO FULL HEIGHT - SCREEN HUNG

ALTO CUBICLE



ALTO CORNER 4+





Create freestanding cubicles without constructing permanent walls.

Use taller screens to create private personal pods without the construction of walls.

Join pods to create as many cubicles as you require for your office set up.





Corner desks for more work space per user.

Create a free standing self contained temporary cubicle that can be deconstructed and moved.

Components :

Corner	Natural Oak or Natural White with cable entry hole
	T1515-75 - 1500mm x 1500mm, 750mm Top Depth
•	
Onting	T1812-75 - 1800mm x 1200mm, 750mm Top Depth
Options	T1815-75 - 1800mm x 1500mm, 750mm Top Depth
	T1818-75 - 1800mm x 1800mm, 750mm Top Depth

Create large team pods.

Use completely screen hung tops or use with Profile, Loop, Eternity, Span or DC-60 end legs.

Use ceiling to workstation power poles and umbilicals to take power to the workstations neatly and safely.





The ALTO is a screen system that can create endless configurations and options.

Choose from 2 different top colours. Upholster in our range of House Fabrics and create desks of 3 different sizes.

Top Finishes :



Screen Finishes :



Certifications :



ALTO FULL HEIGHT DESKING SYSTEM

Join desks, Mix & Match, Create your own pods and configurations.

- Choose your top size
 Choose your top colour
 Choose your screen size
 Choose your screen colour
 Choose end leg or end screen

1500mm Height Joining Pole. Joins screens at 90 or 180 degrees. Use where screens meet at either 90° or 180° Adjustable foot included. Available in Black or White.

Alto 1500mm Height Screens. Fully upholstered in pinnable fabric. Powdercoated Frame. Adjustable feet. 30mm Thick.

Stocked in Black Fabric with White Frame or Grey Fabric with Black Frame. Upholsted in House Fabrics with a lead time.

Available in 750mm, 1200mm, 150mm or 1800mm wide.

Alto 1200mm Height Screens. Fully upholstered in pinnable fabric. Powdercoated Frame. Adjustable feet. 30mm Thick.

Stocked in Black Fabric with White Frame or Grey Fabric with Black Frame. Upholsted in House Fabrics with a lead time.

Available in 750mm, 1200mm, 150mm or 1800mm wide.

1200mm Height Joining Pole. Joins screens at 90 or 180 degrees. Adjustable foot included. Available in Black or White.

> Avenger Leg. 45 Degree Leg. Available in Black or White. **NOTE : Additional LRB18 leg block required.

Loop Leg. Bevelled Edge Loop Leg. In Black or White. **NOTE : Additional LRB18 leg block required.

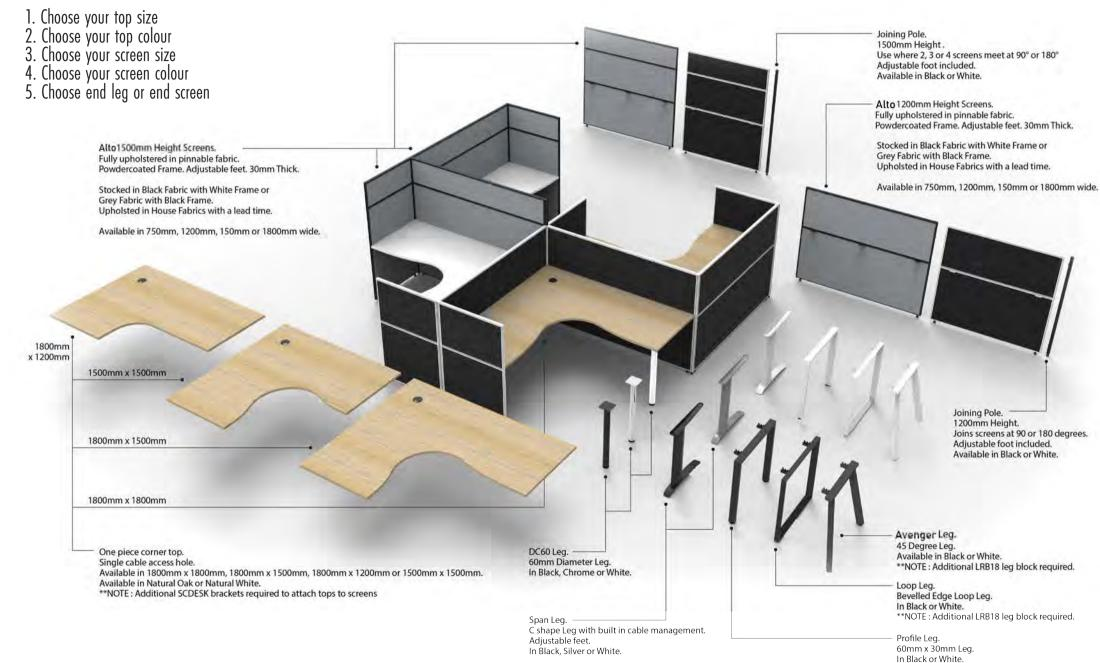
Profile Leg. 60mm x 30mm Leg. In Black or White. **NOTE : Additional LRB18 leg block required.

Scalloped Edge Top. 50mm Deep scalloped cut out for cable access. Available in 1200mm, 1500mm or 1800mm Wide top with 750mm Depth. Available in Natural Oak or Natural White. **NOTE: Additional SCDESK brackets required to attach tops to screens

DC60 Leg. 60mm Diameter Leg. In Black, Chrome or White.

ALTO FULL HEIGHT CORNER SYSTEM

Join desks, Mix & Match, Create your own pods and configurations.



**NOTE : Additional LRB18 leg block required.

ALTO FULL HEIGHT SCREENS WITH LEGS

LEG OPTIONS

Mix and Match with Profile, Loop, Eternity, Span or DC-60 end legs with middle dividing screens.

Leg Options	Profile Leg - in Black or White
	Loop Leg - in Black or White
	Eternity Leg - in Black or White
	DC60 - Round leg in Chrome, Black or White
	SPLEG - Span leg in Silver, Black or White
•••••	•••••••••••••••••••••••••••••••••••••••

* Additional Leg Blocks required for Eternity, Loop and Profile legs

All options available in :

Black

White





*Pictured with Black Eternity end legs

FREE STANDING FEET - ISFOOT

Specifications : Finish Options : Height 125mm Width 505mm Depth 66mm

Features :

- Used to convert screens in to free-standiong screens
- Attaches to side of screen extrusion for a clean finish
- Powdercoat finish
- Comes as a set of 2





*Pictured with Black SPLEG end legs



*Pictured with White Profile end legs





*Pictured with White DC-60 end legs



Available in Silver

*Pictured with White Loop end legs



*Pictured with White Free Standing Feet

ALTO FULL HEIGHT SCREENS WITH HEIGHT ADJUSTABLE

The new full height ALTO can be used with height adjustable workstations by attaching a nylon glide bracket.

The BR-SLIBR Nylon glide brackets can be screwed into workstation tops and fitted to the screen extrusions, this allows smooth adjustment of the workstation while holding the screen steadily in place.



GLIDE BRACKETS - B2-SLIBR

Specifications : Features :

Use

Height	50mm
Width	25mm
Depth	8mm

Use for 1200mm and 1500mm full height ALTO screens, with height adjustable workstations such as Drive

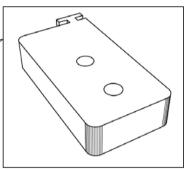
- Holds the screen sturdy when adjusting height on workstations
- Brackets for screen only. *Does not include screens, clamps or fixings
- Includes Nylon brackets. Comes as a set of 2; 1 x Right, 1 x Left

Finish :









*Pictured Top of Right bracket






*Pictured Bottom of Right bracket

ALTO DESK MOUNTED SCREENS

The 495mm height ALTO can be used as desk mounted screens on most workstations.

AVENGER DESK MOUNTED SCREEN

Dimensions :	Features :	Finish Options :
Width Options SHS754 - 750mm SHS1204 - 1200mm SHS1504 - 1200mm SHS1504 - 1500mm SHS1804 - 1800mm	 Pinnable full fabric screen Attaches to most workstations using various fixings Upholster in our range of House Fabrics for more options Available in 3 sizes and a return screen Provides privacy 	Grey Fabric / Black Frame Black Fabric / White Frame
Height 495mm	*Requires additional Fixings*	T. AEARWER
Thickness 30mm	• Also used on Deluxe Infinity and Eternity ranges	





ALTO DESK MOUNTED SCREENS

Fixing components are required for attaching Desk Mounted ALTO screens to desks and workstations.

Different situations call for alternative fixing methods. See previous page for some examples.

DESK MOUNTED SCREEN JOINING POLES



Features :

 Used for joining and stabilising return screens Used where screens join at 90 Degrees



DESK MOUNTED SCREEN CLAMP

Specifications :

Height	66mm	
Width	80mm	
Depth	44mm	

Black Powdercoat White Powdercoat

Finish Options :

Features :

- Use when attaching a screen on a desk and drill holes where undesired
- Screens mounted using this clamp will sit above desk tops
- Better suited to desks with cable entry holes due to the above
- Suits desk thickness up to 26mm
- Comes with 6mm x 40mm Bolts
- Comes as set of 2





SCREEN FIXING PLATE FOR SINGLE DESKS

Specifications :

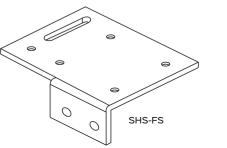
Height	40mm
Width	122mm
Depth	100mm

Finish Options :

Black Powdercoat White Powdercoat

Features :

- Use to fix screens to desks, drill holes required on bottom of desk
- · Screens mounted using this clamp will sit flush with desk top
- Better suited to tops with scalloped edge
- Suits desk thickness up to 26mm
- Comes with 6mm x 40mm Bolts
- Comes as set of 2



SCREEN FIXING PLATE FOR BACK TO BACK DESKS

Specifications :

 Height	40mm
Width	100mm
Depth	70mm

Features :

Use to fix screens to back to back desk configurations

0

0

0

 \bigcirc

0

- Clamp for SHS Desk Mounted Screens
- Suits desk thickness up to 26mm
- Comes with 6mm x 40mm Bolts
- Comes as set of 2



Finish Options :

Black Powdercoat White Powdercoat

Specifications :

SHS-LB	Use for desk mounted return screens on single desks
SHS-TB	Use for desk mounted return screens between 2 desks

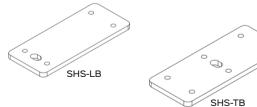
Features :

- 120mm W x 50mm D x 5mm H
- Single Screw Plate Only, not sold in pairs
- Comes with 6mm x 40mm bolt and self tapping wood screws

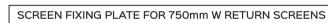
Finish Options :











9

ALTO 900mm HEIGHT SCREEN

The 900mm Height ALTO can be used with 600mm depth Infinity and Eternity leg desks as both a screen and modesty panel.

Using a pair of SHS-HAB brackets, the 900mm height screens can be mounted at any height of your choice for dual purpose.

ALTO HEIGHT ADJUSTABLE BRACKETS - SHS-HAB

Specifications :

Finish Options :

Height	70mm
Width	138mm
Depth	72mm

Features :

- Can be fixed at any height on a desk
 - Functions as a screen and a modesty panel
 - Recommended for use with 600mm deep Infinity and Eternity legs
 - Brackets for screen only. *Does not incluide screens, clamps or fixings*
 - 900mm Height screens also used on Boost+ with additional fixing arms. See Drive Range for more information.
 Comes as a set of 2 1 x Right, 1 x Left
- Black Powdercoat





ALTO 900mm HEIGHT SCREENS

Use as a modesty panel, dividing screen or both

 Choose your top and screen width
 Choose your top colour
 Choose your screen colour
 Choose your 600mm depth end leg
 Use SHS-HAB brackets to attach screen at any height Alto 900mm Height Screens 1200mm Fully upholstered in pinnable fabric Wide **Powdercoated Frame** Comes with removable adjustable feet Stocked in Black Fabric with White Frame OR Grey Fabric with Black Frame Upholsted in House Fabrics with a lead time Available in 1200mm, 150mm or 1800mm wide All screens are 30mm Thick 1500mm Wide 1800mm Wide 1500mm Wide 1800mm SHS-HAB Wide Bracket 1200mm Wide Scalloped Edge Top Natural White 750mm Depth 50mm Deep scalloped cut out for cable access Available in 1200mm, 1500mm or 1800mm Wide top 1200mm 1500mm 1800mm Wide Wide Wide Scalloped Edge Top Loop Leg Natural Oak *600mm deep leg ONLY 750mm Depth Bevelled Edge Loop Leg, In Black or White 50mm Deep scalloped cut out for cable access **NOTE : Additional LRB18 leg block required Available in 1200mm, 1500mm or 1800mm Wide top Avenger Leg —— *600mm deep leg ONLY 45 Degree Leg, Available in Black or White **NOTE : Additional LRB18 leg block required 60mm x 30mm Leg, In Black or White **NOTE : Additional LRB18 leg block required

ALTO with DRIVE

The 900mm Height ALTO is also used in the DRIVE Height Adjustable range.

When using the 900mm Return screen on a DRIVE workstation, a 1330mm height joining pole is used to support the return screen.

ALTO 900mm Height Screens

Specifications :

SHSJP900	Screen Joining Pole - 900mm H x 30mm W x 30mm D
SHSJP1330	Screen Joining Pole - 1330mm H x 30mm W x 30mm D
SHS759	Shush30+ Screen - 900mm H x 750mm W x 30mm D
SHS129	Shush30+ Screen - 900mm H x 1200mm W x 30mm D
SHS159	Shush30+ Screen - 900mm H x 1500mm W x 30mm D
SHS189	Shush30+ Screen - 900mm H x 1800mm W x 30mm D

Features :

- Joining poles come with hooks and cover plates
- Screens have a pinable EVA surface & adjustable levelling feet
- Top rail of screens can be used for accessory hanging
- Fixing clamps and brackets not included



Joining Pole Options :

Screen Options :









*Pictured Above: Drive 2 person height adjustable workstation with 750W x 900H return screens, 900H centre joining pole and SHSJP1330 joining poles on the ends. *Pictured Above: Drive 2 person height adjustable workstations side by side with 750W x 900H return screens on the ends and in between users, 900H centre joining poles and SHSJP1330 joining poles on ends of each return screen.